

STANDARD

OPTIONAL



ILLUMINATION

- Long life, efficient, ultra bright white LED.
- 6W (2 LEDs x 3.0 watt) per unit.
- Mirror-bright reflector and prismatic polycarbonate refractor.
- Can be used as a Normally-ON or Normally-OFF light as well as on a switched circuit.

ELECTRICAL

- Universal 120-277VAC voltage.
- Charge rate/power "ON" LED indicator light and push-to-test switch for mandated code compliance testing.
- 4.8V long life, maintenance-free, rechargeable NiCd battery.
- Internal solid-state transfer switch automatically connects the internal battery to LED board for minimum 90-minute emergency illumination.
- Fully automatic solid-state, two rate charger initiates battery charging to recharge a discharged battery in 24 hours.
- Self-diagnostic test feature continually diagnoses units performance and tests system to ensure reliable operation and to meet electrical and life safety codes.
- Field-selectable wiring allows for "AC" operation of the unit to be controlled using a wall-switch or a photocell or any other switching mechanism.

MOUNTING

- Surface mount via easy connect back plate that fits most standard size junction boxes.
- Universal K/O pattern on back plate for wall mount.
- Threaded opening at the top of the enclosure for conduit mount.

WARRANTY / LISTING

- Five year warranty on all electronics and housing. Battery pro rated for five years.
- Meets UL924, NFPA 101 Life Safety Code, NEC, OSHA, Local and State Codes.
- UL Listed for wet locations (0°C 50°C).

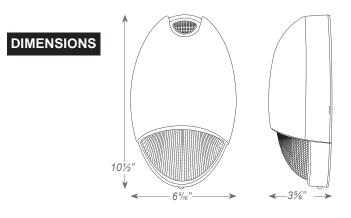
HSL DBEL Series Decorative LED AC/Emergency Unit

HOUSING

- Decorative, Low Profile, architectural design.
- Die-cast aluminum housing.
- Durable powder-coated finishes in white, black, nickel and dark bronze.
- Sealed and gasketed.

OPTIONS

- CW: Optional internal heater for extreme cold temperature applications (-20°C – 50°C).
- PC: Unit features optional photocell technology that automatically responds to low exterior lighting levels in "AC" mode.



ORDERING INFORMATION		Sample Part Number: DBEL-ACEM-BR-SD									
	MODEL	HOUSING COLOR						OPTIONS			
	DBEL-ACEM	W	White	SDT	Self-Dia	gnostics (standard)	CW	Cold Weather			
		В	Black				PC	Photocell Sensor			
		BR	Dark Bronze								
		N	Nickel				_				
ITE Technology 1055 Luna Rd. Suite 142 Carrollton, TX 75006 Phone: 972-247-3171 ext 2056					1	Catalog Number					
						Notes:					

www.litetechnology.com email: info@litetechnology.com



HSL DBEL Series

Decorative LED AC/Emergency Unit

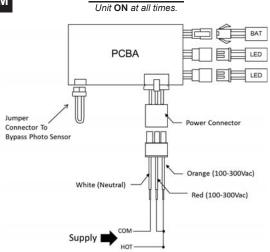
ELECTRICAL INFORMATION

CATALOG NUMBER	INPUT W	ATTS (W)	INPUT AMPS (A)		
	120V	277V	120V	277V	
DBEL-ACEM SDT (w/AC on)	9.0	8.89	0.131	0.068	
DBEL-ACEM SDT (w/AC off)	2.04	2.15	0.035	0.022	
DBEL-ACEM SDT-CW (w/AC on)	18.47	58.89	0.210	0.248	
DBEL-ACEM SDT-CW (w/AC off)	11.51	52.15	0.114	0.202	
DBEL-ACEM SDT-PC (w/AC on)	9.0	8.89	0.131	0.068	
DBEL-ACEM SDT-PC (w/AC off)	2.04	2.15	0.035	0.022	
DBEL-ACEM SDT-CW-PC (w/AC off)	18.47	58.90	0.210	0.248	
DBEL-ACEM SDT-CW-PC (w/AC off)	11.51	52.15	0.114	0.202	

CENTER-TO-CENTER SPACING GUIDELINES

Consult factory.

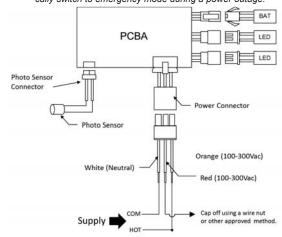
WIRING DIAGRAM



NORMALLY ON

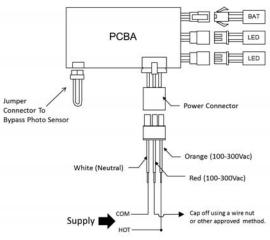
PHOTO SENSOR

Unit **ON** when there is not enough ambient light; will automatically switch to emergency mode during a power outage.



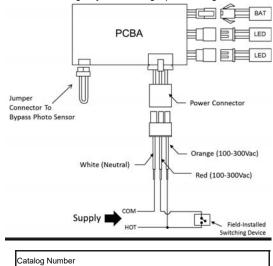
LITE Technology 2055 Luna Rd. Suite 142 Carrollton, TX 75006 Phone: 972-247-3171 ext 2056 www.litetechnology.com email: info@litetechnology.com

NORMALLY OFF Unit ON only in emergency mode.



SWITCHED

Controlled operation in AC mode; will automatically switch to emergency mode during a power outage.



Notes: