

Series HSL W4A

LED Linear Wall Washer

HSL W4A Series

LED Linear Wall Washer

FEATURES & SPECIFICATIONS

INTENDED USE

A linear Wall Washer fixture for distinctive architectural lighting plans. Ideal for lobbies, bathroom and office areas. W4A Series fixtures can be installed individually or in group patterns.

SIZE W x L x H in inches

2ft. - 4" x 24" x 4"

4ft. - 4" x 48" x 4"

8ft. - 4" x 96" x 4"

HOUSING

Die-formed and welded 22-gauge cold rolled steel knockouts on ends allow continuous wireway mounting. A 1/2" regressed flange at the bottom insures uniformity and rigidity. Design housing allows for uniform light and great diffusion down a wall surface.

DIFFUSERS (not included)

Fixture accepts various lenses or louvers. 4' and 8' units have a steel mullion to join two individual diffusers.

MOUNTING

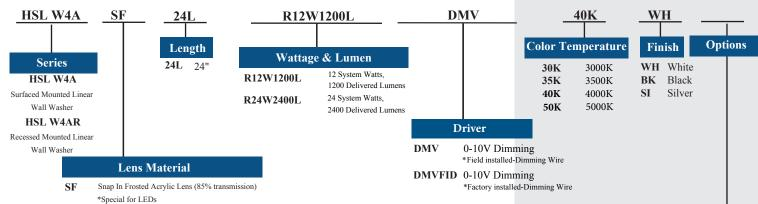
Fixtures can be Semi-Recessed, Surface Mounted to the ceiling. Fixture may also be pendant mounted with rigid stem.

OPTIONS AND ACCESSORIES

Cord sets, whips, occupancy sensors, wire guards. Contact factory for additional options.



ORDERING INFORMATION: 2FT



Example: HSL W4ASF24LR12W1200LDMV40KWH

PI1 3 Wires Harness: Including White, Black and Green.

P12 4 Wires Harness: Including White, Black, Green and Blue for Emergency Battery Backup.

PI3D ⁵ Wires Harness: Including White, Black, Green, Violet and Gray.

LITE Technology

2055 Luna Rd. Suite 142 Carrollton, TX 75006

Phone: 972-247-3171 ext 2056

www.litetechnology.com email: info@litetechnology.com





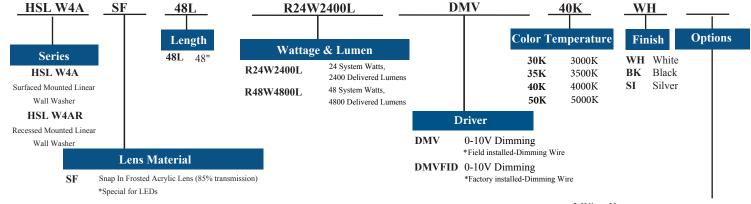
Series HSL W4A

LED Linear Wall Wash



ORDERING INFORMATION: 4FT

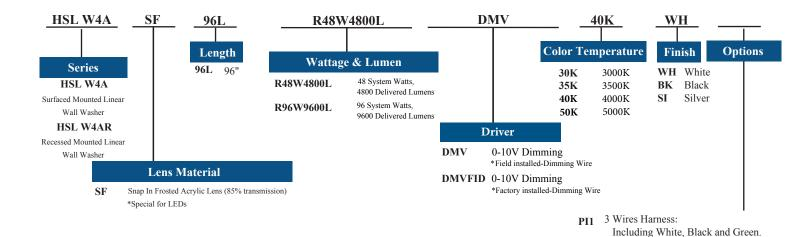
Example: HSL W4ASF48LR24W2400LDMV40KWH



- 3 Wires Harness: Including White, Black and Green.
- **PI2** 4 Wires Harness: Including White, Black, Green and Blue for Emergency Battery Backup.
- PI3D 5 Wires Harness: Including White, Black, Green, Violet and Gray.

ORDERING INFORMATION: 8FT

Example: HSL W4ASF96LR48W4800LDMV40KWH



LITE Technology 2055 Luna Rd. Suite 142 Carrollton, TX 75006

Phone: 972-247-3171 ext 2056

www.litetechnology.com email: info@litetechnology.com

REV 08/01/18

PI2 4 Wires Harness:

PI3D 5 Wires Harness:

and Gray.

Including White, Black, Green and Blue for Emergency Battery Backup.

Including White, Black, Green, Violet





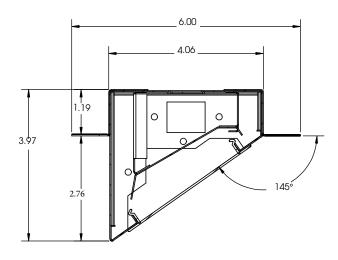
Series HSL W4A

LED Linear Wall Wash

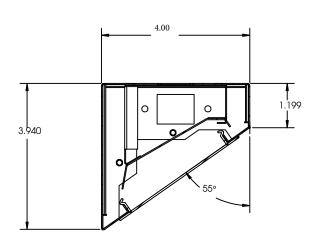
DIMENSIONS

All dimensions are inches. Specifications subject to change without notice

Recessed Mounted Drawing



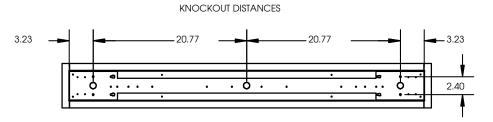
Surfaced Mounted Drawing



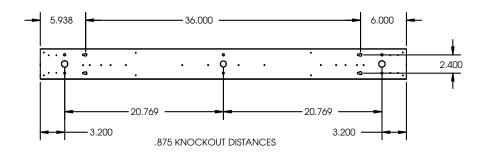
NOTE:

This fixture can be produced with a smooth back for Pendant Mounting. Hanging options would needd to include Stem or Rigid Pipe. Check with your Sales Consultant for options.

4FT Recessed Mounted Drawing



4FT Surfaced Mounted Drawing



LITE Technology

www.litetechnology.com email: info@litetechnology.com